



# Overview of Practicum Resources

- Identify key concepts in the scope and sequence of Practicum
- Provide feedback on the planned tools for students to use to reflect and learn in the mentor teacher's classroom
- Identify best practices in scheduling student field experiences
- Develop a plan to assist students in using Practicum as a starting point to college or education program admissions





### Agenda

#### **5 MINUTES**

**Introduction and Framing** 

#### **30 MINUTES**

**Scope and Sequence of Practicum and Tools for Practicum** 

#### 15 MINUTES

**Creating Meaningful Field Experiences** 

#### **20 MINUTES**

**Preparing Students for the Next Step** 

#### **5 MINUTES**

**Recap and Evaluation** 







"What are the biggest challenges you have faced (or anticipate facing) when teaching the practicum course?"

- Identify key concepts in the scope and sequence of Practicum
- Provide feedback on the planned tools for students to use to reflect and learn in the mentor teacher's classroom
- Identify best practices in scheduling student field experiences
- Develop a plan to assist students in using Practicum as a starting point to college or education program admissions





**Scope and Sequence + Tools for Practicum** 





#### **Practicum Resources Timeline**

- Units 1-2 will be finalized and shared prior to the beginning of the school year.
- Units 3-4 will be made available in the fall.
- Full Scope and Sequence is available.
- Practicum Tools (Observation rubrics, Look-For documents, etc.) will be available in the fall.

### **Unit Topics Overview**

**Unit 1: Career Exploration and Awareness** 

Unit 2: The Professional Educator: How do you plan for a successful career as an educator?

Unit 3: Research-Based Instructional Strategies (RBIS) Reading/Language Arts

**Unit 4: Research-based Instructional Strategies in Mathematics** 





#### **Independent Review: Practicum Scope and Sequence + Tools**

- How does the framing provided by the course unit topics and lesson objectives set up students for success in their field experience?
- How does it position them to continue to pursue a career in education after high school?
- What tools do you think will be most valuable for students as they engage in their field experience? Why?
- What additional tools will be necessary to maximize the student field experience?






Scope and Sequence + Tools
Discussion/Debrief



#### Core Idea





The Practicum Course is designed to prepare students to engage in meaningful field experiences and set students up to continue to pursue a career in education upon graduation.



**Creating Meaningful Field Experiences** 



- Identify key concepts in the scope and sequence of Practicum
- Provide feedback on the planned tools for students to use to reflect and learn in the mentor teacher's classroom
- Identify best practices in scheduling student field experiences
- Develop a plan to assist students in using Practicum as a starting point to college or education program admissions



### Field Experiences Discussion – 10 minutes

Use the following questions (found in your participant guide) to generate conversation with your group.

- How have/will you structure students field experience during practicum?
  - O How much field time will students spend in the field each week?
  - O When will students begin their field experiences?
  - Is the field experience part of practicum it evenly distributed throughout the year, or does it increase as the year goes on?
- How have/will you structure student portfolios for Practicum? What elements of a student's field experience should be captured in the portfolio?







### **Practicum Field Experiences Survey 015**

Help us understand how you will be approaching sequencing the Practicum course in the 2022-23 school year by completing the survey below:


https://bit.ly/TEAGYO2022





#### Core Idea





Practicum should offer students the opportunity to engage in their field experiences early and often.

However, there is no one-size fits all approach. Implementation will vary by school site.



**Preparing Students for the Next Step** 



- Identify key concepts in the scope and sequence of Practicum
- Provide feedback on the planned tools for students to use to reflect and learn in the mentor teacher's classroom
- Identify best practices in scheduling student field experiences
- Develop a plan to assist students in using Practicum as a starting point to college or education program admissions



### **Preparing Students for the Next Step Discussion**

In your groups, brainstorm a plan to support students as they pursue a career in teaching. In doing so, consider the following focus questions:

- What materials would students need to collect in their portfolio to prepare for admissions?
- What habits of mind and knowledge will help a preservice student heading into an educator prep program?
- What practical steps must a student take to enter an educator prep program?
- What conversations and supports will you offer students to help them make their decision about their next steps?




**Preparing Students for the Next Step: Debrief** 



#### Core Idea





Practicum is our final opportunity to help students feel excited about and prepared for the next steps in pursuing a career in education.

- Identify key concepts in the scope and sequence of Practicum
- Provide feedback on the planned tools for students to use to reflect and learn in the mentor teacher's classroom
- Identify best practices in scheduling student field experiences
- Develop a plan to assist students in using Practicum as a starting point to college or education program admissions







## Please complete the Feedback Survey for this session!